Ontological Processing of Sound Resources

Jürgen Reuter Karlsruhe, Germany, http://www.ipd.uka.de/~reuter/

Abstract

Modern music production systems provide a plethora of sound resources, e.g. hundreds or thousands of sound patches on a synthesizer. The more the number of available sounds grows, the more difficult it becomes for the user to find the desired sound resource for a particular purpose, thus demanding for advanced retrieval techniques based on sound classification. This paper gives a short survey of existing approaches on classification and retrieval of sound resources, discusses them and presents an advanced approach based on ontological knowledge processing.

Keywords

classification of sounds, sound resource lookup, on-tologies, OWL

1 Introduction

State-of-the-art music production systems consist of a computer-centered, heterogeneous network of hardware and software modules with typically huge banks of sound resources. Modern hardware synthesizers or tone modules often have banks with hundreds or thousands of different sounds. Producing electronic music therefore means to select among synthesizer or tone modules, as well as to select sounds from each module. Modules not only (if at all) provide factory presettings, but typically also reserve much memory space for lots of user patches that may be tweaked manually or loaded via MIDI, thereby even increasing the number of available sounds. The music producer's task of selecting a sound thus becomes an increasingly complex challenge.

For example, imagine a composer who has already in mind a vague idea of the electronic sounds that should be used for a new piece of music. In an older piece a couple of years back in time, there was a bass line with a bass sound that also should fit well for the new piece. But what synthesizer was used to produce this sound? Even if the synthesizer is known, which one of the hundreds or thousands of sound patches was used? If it was a user patch, where was the patch stored? Even if the sound can be located, over which specific MIDI port and channel can the sound be addressed? Unfortunately, on many synthesizers, sound patches are ordered in a fairly chaotic fashion, especially, if they do not fit into the GM sound map. In the worst case, the composer has to scan through thousands of sound patches to find the desired one. What is required, is the possibility to search for a particular sound.

Searching for a file in a file system is conceptually fairly straight forward, given the name of the file (or part of it), or the file type, or some content that is known to appear in the file. In contrast, searching for a sound is much more challenging. First of all, while all files in a file system can be iteratively accessed by browsing through the directory hierarchy, there is, as of this writing, no central registry for all sound resources that are available on the system. Rather, every synthesizer has its own approach of managing sound patches. Secondly, while files can be searched for by their name or type or content, defining useful search criteria for sounds is difficult. Finally, searching for near matches means to have a system that allows for defining proper metrics of sound comparison.

In the above example of looking for a bass sound, listing all available bass sounds would already fairly reduce the number of sound resources that have to be further checked. If the bass sound can be qualified even more specific, the search could be even more effective. In this article, we examine and discuss multiple approaches for classifying and describing sounds. We present a prototype design and implementation of a sound classification and description framework based upon ontological technology. We show how this framework enables us to search for specific sounds. Finally, we discuss the impact of further pursuing this approach on Linux audio development.

1.1 Preliminaries

There is a mismatch between the classical. rather mathematical notion of the term sound and the common conception of sound as viewed by most musicians and music listeners. While the classical definition solely focuses on the core wave shape of a periodic signal, most people perceive aperiodic characteristics also as part of a sound. Among such aperiodic characteristics are vibrato, noise content, reverb or echo content, but also irregularities of the harmonic spectrum such as non-equidistant partials or partials that vary in pitch or amplitude. For the remainder of this article, we therefore extend the classical definition by also incorporating such aperiodic properties into the notion of sound.

1.2 Paper Outline

We start with a short survey of how various systems currently address, if at all, the sound selection problem (Section 2). Then we discuss the approaches in order to reveal commonly used strategies (Section 3). Based upon this discussion, we develop an ontological framework in order to solve the sound selection problem in a unified way (Section 4). We demonstrate the usefulness of our system by giving some examples of how the user can benefit from the system (Section 5). The work presented here has a significant impact on Linux audio development in general and on construction of software synthesizers in particular, which is left for further investigation (Section 6). We complete our journev with a concluding summary of our results (Section 7).

2 Related Work

We give a short survey on the history of sound classification, from acoustic instrument taxonomies and organ disposition over grouped categories in the MIDI standard to what recent synthesizers provide. This survey is not at all meant to be complete, but establishes some central ideas for sound classification that we will discuss and further develop in the subsequent sections.

2.1 Instrument Taxonomies

Classification of acoustic instruments has a long tradition. Figure 1 shows an example taxonomy of selected acoustic instruments as it can be found in this or similar form in standard music literature. Note that such taxonomies are typically based on how an instrument technically *works* rather than how it *sounds*. Still, if two instruments work similarly, they often sound similarly. Eventually, however, a small change in construction may result in a tremendous change in sound.

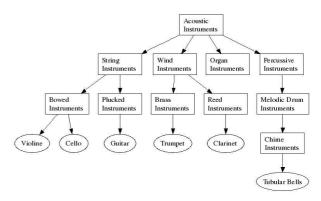


Figure 1: A Taxonomy of Selected Acoustic Instruments

Also note, that, traditionally, the realization of the sound source of the instrument is more important for classification than e.g. that of the body. For example, a saxophone has a reed mouthpiece and therefore is considered to be a reed instrument regardless of its metallic body, while the so-called Indonesian trumpet is blown like a trumpet and therefore considered as brass instrument, regardless of its wooden body.

2.1.1 Dispositional Approach

The situation is slightly different for the (acoustic or electric) organ, which has the ambition of uniting many instruments (organ registers) into a single apparatus. While, at least for the acoustic organ, there is also a technical classification of pipes based on how they work (e.g. labial or stopped pipes), organ registers are often named after well-known acoustic instruments (e.g. flute, trumpet, saxophone), i.e. how they *sound*. Indeed, the organ's naming of registers is maybe the oldest example for a categorization of sounds: it assists the organ player in looking up a sound. This is especially important since each organ has an individual, more or less rich set of sounds, and that way, a guest organ player can quickly get familiar with a foreign organ. Remarkably, already Supper(Supper, 1950) notes that the rules, which underly the disposition of an organ, are of hierarchical kind. We will resume this idea, when presenting a framework for describing and looking up sounds (cp. Section 4).

2.2 Grouping

The instrument patch map of the General MIDI (GM) Level 1 Standard(MIDI Manufacturers Association, 2005) defines 128 instruments that are partitioned into sixteen categories (cp. Fig. 2).

Program	Family
1-8	Piano
9-16	Chromatic Percussion
17-24	Organ
25-32	Guitar
33-40	Bass
41-48	Strings
49-56	Ensemble
57-64	Brass
65-72	Reed
73-80	Pipe
81-88	Synth Lead
89-96	Synth Pad
97-104	Synth Effects
105 - 112	Ethnic
113-120	Percussive
121-128	Sound Effects

Figure 2: GM Level 1 Sound Categories

Originally, the motivation for specifying an instrument patch map was driven by the observation that a MIDI file which was produced on some MIDI device sounded totally different when reproduced on a different MIDI device because of incompatible mappings from MIDI program numbers to sounds. Therefore, in the early days, MIDI files could not be easily exchanged without patching program change commands. Hence, the main purpose of the GM instrument patch map was to specify a fixed mapping from MIDI program numbers to sounds. Given the existing MIDI devices of the time when the GM standard was created, a set of 128 prototype sounds, so-called instruments, was specified and assigned to the 128 MIDI program numbers. A GM compatible device has accordingly to provide sounds that match these prototype sounds. Still, the GM standard explicitly leaves the specification of prototype sounds fuzzy and thus encourages device implementors to take advantage of space for variations of an actual MIDI device. Hence, when playing a MIDI file among different GM compatible devices, there will be typically an audible difference in quality or style, but the overall impression of the performance is expected to remain.

The GM instrument patch map specifies prototype sounds that were popular on mainstream MIDI devices at that time. Remarkably, most sounds in the map represent acoustic or electroacoustic instruments as used in classical or popular music. They are grouped roughly following the classical taxonomies of instruments (cf. Section 2.1).

Only the four categories Synth Lead, Synth Pad, Synth Effects and Sound Effects contain a collection of sounds that allude to specific sounds that had evolved in electronic music and were widely used since then. The former two allude to a qualitative categorization (lead, pad), while the latter two (effects) allude to the intended purpose of use.

Due to the extraordinary relevance of drum sounds in temporary music, the GM standard also defines a drum map that assigns basically fixed-pitch drum sounds to MIDI pitch numbers. Having a fixed pitch (unless pitch-bended or otherwise tuned), drums constitute a separate category of their own. Within this category of drums, however, there is no further categorization perceivable, except, maybe, that those drums that represent a standard drummer's hardware are grouped together in the lower part of the map, while Latin percussion and ethnic drums are mostly assigned to upper pitches. In this sense, the drum map itself maybe considered to be ordered according to the style (i.e. intended use or purpose) of the drums.

2.3 Banking

More recent MIDI devices break the limit of 128 program numbers by introducing sound banks: with the bank select MSB/LSB controller channel messages, a MIDI channel can be directed to switch to a different bank of sounds. In order to remain GM compatible, each bank should itself conform to the GM instrument patch map, but may provide a different style of sounds (e.g. "bright", "resonant", "slow", "fast decay"). Unfortunately, some manufacturers added this way also such sounds, that do not really fit to the GM instrument patch map. (Not only) therefore, the GM Level 1 Guidelines (Lehrman and Massey, 1998) discourage the use of banks at all on GM Level 1 compatible devices. We put on record that adding new sounds to an existing system of fixed categories may lead to difficulties.

2.4 Tagging

The Virus TI synthesizer (Access Music, 2004) has a function for tagging each sound patch with up to two values of a predefined set of 21 group identifier. These identifiers are:

Acid Arpeggiator Bass Classic Decay
Digital Drums EFX FM Input Lead
Organ Pad Percussion Piano Pluck
String Vocoder
Favorites 1 Favorites 2 Favorites 3

Figure 3: Supported Tags of the Virus TI

By tagging a sound with one of these identifiers, the sound is declared to be a member of a respective group of sounds. Interestingly, if we look at the group names, we can identify exactly the same categorization principles that we already met before:

- Identifiers like Acid, Bass, Classic, Digital, Drums, Lead, Organ, Pad, Percussion, Piano, Pluck and String suggest groups based upon similarity to sounds that the user is assumed to already know. Note that some of the identifiers such as Drums or Percussion denote a rather wide field of sounds.
- The identifier *EFX* (for sound effects) presumably denotes a group of sounds classified by its typical purpose (namely a sound effect rather than e.g. a musical instrument).
- Identifiers such as *Arpeggiator*, *Decay*, *FM*, *Input* and *Vocoder* allude to how the sound is created.
- The three *Favorites* groups finally can be considered as generic groups for which the user individually specifies the exact semantics.

2.5 Parametric Categorization

State-of-the-art sound hardware provides sets of parameters that are used to define sound patches by mainly specifying how to create the sound. This approach suggests to categorize sounds based on the values of such parameter sets. However, the size and structure of the parameter sets differs widely across particular devices.

The MIDI specification defines a few controllers for controlling e.g. vibrato, envelope and a selected set of filters. Most of these controllers have post-processing characteristics, which is of interest in particular for sample-based tone generators. In contrast, the parameter sets of synthesizers are typically much bigger and broader than those of tone generators, since they affect also the core generation of sound. For example, synthesizers often provide complex networks of oscillators, filters, and controllers with numerous possibilities of parameterization. Unfortunately, most synthesizers have sound parameters that are specific for each device individually. Even worse, a categorization based on large and complex parameter sets makes the categorization itself complex.

Due to the plethora of existing methods of synthesis, it seems doubtful that there will ever be agreement on a comprehensive standard set of sound parameters. Yet, more recent scientific work suggests new parameters that look like candidates for standardization. Maier et. al.(Maier et al., 2005) characterize sounds by quantitative properties that can be directly computed from the acoustic signal. To describe sounds, they compute for example the amount of disharmonic spectrum peaks. Conceptually somewhat related is the observation of Nasca(Nasca, 2005), that in his software synthesizer ZynAddSubFX, controlling the bandwidth of each harmonic offers a powerful approach to create realistic, warm sounds. Observations like those of Maier and Nasca suggest that such parameters are good candidates for providing a proper model of the way sounds are perceived by human beings.

3 Discussion

From the survey in the previous section, we may conclude the following observations:

Sounds may be categorized by

- their similarity to a prior known set of sounds. This approach complies with a composer's way of thinking, if the composer qualitatively specifies sounds (e.g. a soft, bright, crystal sound).
- their purpose of use. This approach complies with a producer's way of thinking if the producer has a targeted application of sound (e.g. a phone ring).
- the way they are created. This approach complies with a sound engineer's way of thinking when creating a new sound patch with his or her favorite synthesizer (e.g. a square wave vibrato modulated sawtooth sound with flanger).

Regarding the structure of categorization, we may note:

- Categories may have a hierarchical structure, thus creating a taxonomy.
- It is difficult to specify orthogonal categories. That means, in general a sound may be a member of multiple categories.
- Since there are most likely always sounds remaining that do not fall into any existing category, it is useful to have generic categories to be specified by the user that capture the remaining sounds.

The Virus' tagging approach may be used to associate a sound to (at most two) categories. However, tagging does not at all consider categories as a hierarchy, unless we support *deductive* tags: Assume, that we consider all drum sounds to be percussive. Then, if a sound is tagged "drum", it should implicitly also be tagged "percussive". This way, we may specify a hierarchy of tags. The hierarchical taxonomy of acoustic instruments is a good candidate for creating a hierarchy of tags.

4 The Sound Resources Ontology

Similar to the Virus TI, we follow the approach of tagging sounds with tags that aim to characterize qualitative attributes of the sound. For a tagging-only description and looking up of sounds, a simple relational database approach is sufficient. However, we would like to group sounds in a hierarchical manner and potentially give tags a deductive semantics as described in the previous section. Therefore, we prefer a framework with deductive capabilities based on ontological technologies.

4.1 OWL Knowledge Bases

Ontologies are an appropriate means for describing hierarchical structures of classes of individuals (also called concepts) in a flexible way, based on description logic. The Web Ontology Language OWL(Miller and Hendler, 2004) with its three sub-languages OWL-Full, OWL-DL and OWL-Lite has emerged as the maybe most important standard for description logic languages. For the remainder of this article, we consider OWL-DL, which specifies description logic semantics that is a decidable fragment of first-order logic. In contrast to rule-based logic such as Prolog or Datalog, the description logic of OWL-DL focuses on features such as hierarchical concepts, *properties* (i.e. binary relations between pairs of individuals or an individual and a data value), and property and cardinality *restrictions*. OWL can be expressed in XMLbased RDF(Miller et al., 2004) syntax, which we use as source file format. The entire ontological description, regardless whether stored in memory or on disk, and regardless in which language specified, is usually referred to as the socalled *knowledge base*. Similar to a database, a knowledge base typically may be updated, and its current content may be queried (cp. Fig. 4).



Figure 4: Updating and Querying an OWL Knowledge Base

The initial knowledge base is created from file specified in RDF. a The is current version available at: http://www.ipd.uka.de/~reuter/ ontologies/lad/sound/sound-registry.owl

4.2 Ontology Design

Following the discussion in Section 3, our ontology contains a concept Sound that serves as common super class for all particular sounds. Respecting the categories of GM Level 1 devices, our ontology defines a subclass GMSound that disjointly divides into the 16 GM categories, each represented by a concept of its own. At the same time, GMSound also divides into (generally overlapping) groups that correspond to the different SoundQuality individuals. Each SoundQuality individual represents a tag of those in Fig. 3 or of a few others, that have deliberately been added, inspired by the GM categories. That way, we basically have two independent hierarchies of sounds, thus giving the user more choices in querying or browsing for a particular sound. The ontology also features a concept SoundResource. Each individual of this class represents a resource that hosts Sound individuals. An example for a SoundResource individual is a particular MIDI synthesizer. The ontology also models a SoundPort concept with the subclass ALSAPort such that for each SoundResource individual, a port can be looked up in order to access the resource. A SoundSubscriber finally may allocate any number of Sound individuals, such that the number of available sounds left can be tracked. Property constraints are deployed to bind GM sounds to MIDI program numbers.

5 Evaluation

To demonstrate the usefulness of our approach. we walk through a short sample tour on exploring the space of sounds, using The Protégé Ontology Editor and Knowledge Acquisition System(Crubézy et al., 2005) for visualization (cp. Fig. 5). This free, open source application from Stanford University provides a graphical user interface for viewing and editing ontologies. Note that there are a lot of OWL related tools on the net(Miller and Hendler, 2004); in this section, we just use Protégé for illustration purposes. One could also take some OWL reasoner with API, for example Jena (Hewlett-Packard Development Company, LP, 2005), and develop appropriate command line tools or dedicated interactive applications for exploring the space of sounds. However, in this section we chose Protégé for the purpose of illustrative visualization.

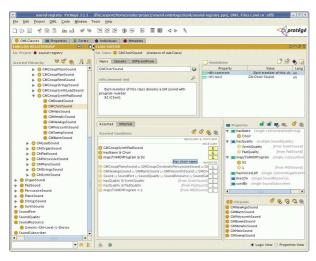


Figure 5: The Sound Registry Ontology viewed with Protégé

5.1 Querying for a Sound

We start querying for a sound by specifying properties that the sound must fulfill. In the illustrated example (Fig. 6), we ask for a sound that fulfills the two sound qualities "Synth" and "Bass" and, additionally, lives on the "MU-50" sound resource. Note that properties have a well-defined domain and range, such that Protégé lets us select e.g. the sound quality only from the actual list of available sound qualities (rather than accepting any arbitrary individual or data value).



Figure 6: Querying for a Sound on the MU-50 with "Synth" and "Bass" Qualities

Protégé returns a result consisting of three sounds that match our constraints (Fig. 7). We find the "Generic-GM-BassAndLead" sound most interesting and double-click on it to find out more about it.

Search Results (3)	ρ.	N.	E
Generic-GM-GMBassAndLea			
Generic-GM-GMSynthBass1	(GMSynthBas	slSou	ind
Generic-GM-GMSynthBass2	(GMSynthBas	sZSou	nd)

Figure 7: The Search Results

A proper window pops up (cp. Fig. 8). In this window we can see that the sound indeed fulfills our three constraints. Moreover, we learn to know that this sound maps to MIDI program 88. Imagine that we were not using Protégé, but a dedicated application embedded e.g. into a sequencer software; then the software could exploit the MIDI channel value to, for example, set the MIDI program of the currently selected track. We also notice the rdfs:comment field with a detailed annotation regarding this sound. Finally, in the field hasQuality, we can see, that this sound not only fulfills the qualities "Synth" and "Bass" as required in our query, but also the quality "Lead". In order to look, what this quality means, we double-click on "LeadQuality".

Again, a proper window pops up (cp. Fig. 9). This window shows a description of the "Lead" quality in the field rdfs:comment, such that we learn to know even more characteristics of the sound than what we actually required in our query.

Name SameAs Differ	entFron	1	Annotations	D 🖸	è 🍫 🛛
Generic-GM-GMBassAndLe	ad	0	Property	Value	Lan
rdfs:comment (en)		rdfs:comment rdfs:label	A generic insta Generic GM Sound		
represents a "Bass And Lea Sound (program no. 88 Level 1 compatible SoundResource.		¢ GM			
as Name	×	usedBy	🔶 🔶 🍨	-	
ass And Lead					
as Voices Left 🧳	2	has Quality	🔶 🍨	-	
16 nonfleg	ā. 🔻	BassQual			
naps ToMIDIProgram	2	LeadQual SynthQual			
88 nonNeg	a •				

Figure 8: Viewing the Generic GM "Bass And Lead" Sound Properties

LeadQuality (instance of SoundQuality)				
Name SameAs DifferentFrom	, D Annotations	D 🖻	ۍ 🗢	
LeadOuality	Property	Value	Lang	
	rdfs:comment	A Sound is said.	en	
rdfs:comment (en)	P dfs:label	Lead Quality	en	
A Sound is said to have lead quality if it is useful rather for contributing to the melody of a music piece rather than to its harmonics or rhythm.				

Figure 9: Viewing the "Lead" Sound Quality Properties

5.2 Browsing the Hierarchy of Sounds

Searching for sounds is also possible by just browsing through the concept hierarchy. Protégé displays the concept hierarchy as a tree that can be expanded or collapsed at your choice (cp. Fig. 10). Note that, due to possible multiple inheritance of concepts in OWL, a concept may appear multiple times in the tree. For example, the GMOrganSound concept appears two times in the tree, once as subclass of GMSound, and another time as subclass of OrganSound. Individuals of the concept Sound appear on the leaf nodes of the tree and can be viewed in more detail when selecting the appropriate leaf.

6 Future Work

Our prototype ontology focuses on the description of a generic GM Level 1 device as an example sound resource. While we provide a general ontological framework for virtually any kind of sound resource, we currently do not provide a

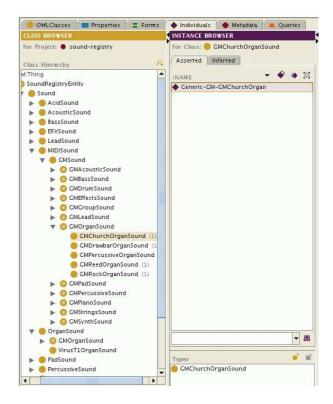


Figure 10: Browsing through the Concept Hierarchy of Sounds

description of any specific sound resource. The task of providing ontological descriptions for individual sound resources remains open for discussion. After all, ontological descriptions are desired for both, external hardware synthesizers as well as software synthesizers running under Linux. This work is in particular meant to initiate discussion on and fostering the development of proper standards.

6.1 Impact on ALSA Developers

The ontological description should be accessible to virtually all users of the audio infrastructure. Since ALSA(Jaroslav Kysela et al., 2006) has established as the default sound architecture on most current Linux distributions, responsibility for provision and maintenance of the ontological description as well as a for providing a query and management API should probably fall to ALSA. ALSA developers may want to develop and establish a proper infrastructure and API. In fact, ALSA developers could try to standardize the ontological framework as well as the query and management API in an interoperable manner. Ontological descriptions could then be provided independently of a particular operating system. This way, ALSA developers could pave the way for manufacturers of external hardware starting to provide ontological descriptions of their hardware's sound resources by themselves. All operating systems would greatly benefit from such a development.

6.2 Impact on Linux Audio Application Developers

Just like external hardware providers, developers of software synthesizers under Linux should provide ontological descriptions of their synthesizers' sound resources, following the standards to be provided by ALSA developers.

Editing sound patches typically will affect the ontological description. For example, given a software synthesizer that lets the user create new sounds, the software could enable the user to describe the sound with tags, e.g. by displaying check-boxes or a multiple selection list with items for each tag. ALSA developers may want to standardize a default set of tags. Given such tags and other user settings, the software synthesizer should be capable of generating on the fly a corresponding ontological description of the sound.

If Linux audio developers feel that it is of too much burden for software synthesizers to create ontologies, ALSA developers may alternatively develop a sound resource query API, that each software synthesizer should implement. The ontological description of all software synthesizers could then be created and managed completely by ALSA.

7 Conclusion

We showed that in complex systems with a plethora of sound resources, characterizing sounds e.g. by classification is an essential task in order to efficiently look up a particular sound. Our historical survey on sound classification elucidated the importance of this task.

We have demonstrated the feasibility of deploying ontological technology for describing and looking up sounds and sound resources. We developed a terminological knowledge base that serves as an ontological framework, and we created a generic GM Level 1 device as facts knowledge that serves as an example on how to use our framework.

While we focus on the technical realization of the OWL-DL based framework, so far we leave open how to integrate this framework into the operating system. If Linux audio developers feel that looking up sounds and sound resources is worth being solved in a uniform way under Linux, further discussion on the integration with applications, ALSA and maybe other parts of the operating system will be required.

References

- Access Music. 2004. Virus TI Totally Integrated Synthesizer. URL: http://www.access-music.de/events/11-2004/virusti_basics.php4.
- Monica Crubézy, Mark Musen, Natasha Noy, and Timothy Redmond et.al. 2005. The Protégé Ontology Editor and Knowledge Acquisition System, August. URL: http://protege.stanford.edu/.
- Hewlett-Packard Development Company, LP. 2005. Jena Semantic Web Framework, October. URL: http://jena.sourceforge.net/.
- Jaroslav Kysela et al. 2006. Advanced Linux Sound Architecture – ALSA. URL: http://www.alsa-project.org/.
- Paul D. Lehrman and Howard Massey. 1998. General MIDI System Level 1 Developer Guidelines. MIDI Manufacturers Association, Los Angeles, CA, USA, July. URL: http://www.midi.org/aboutmidi/gm/gmguide2.pdf.
- Hans-Christof Maier, Franz Bachmann, Michael Bernhard, Geri Bollinger, and Adrian Brown. 2005. Prisma - music. URL: http://www.prisma-music.ch/.
- MIDI Manufacturers Association. 2005. MIDI Specifications. URL: http://www.midi.org/aboutmidi/specshome.shtml.
- Eric Miller and Jim Hendler. 2004. Web Ontology Language (OWL), February. URL: http://www.w3.org/2004/OWL/.
- Eric Miller, Ralph Swick, and Dan Brickley. 2004. Resource Description Framework (RDF), February. URL: http://www.w3.org/RDF/.
- Paul O. Nasca. 2005. Zynaddsubfx an open source software synthesizer. In Proceedings of the 3rd International Linux Audio Conference (LAC2005), pages 131–135, Karlsruhe, Germany, April. Zentrum für Kunst und Medientechnologie (ZKM). URL: http://lac.zkm.de/2005/papers/ lac2005_proceedings.pdf.
- Walter Supper. 1950. *Die Orgeldisposition*. Bärenreiter-Verlag, Kassel und Basel.